DELTA DWLS SERIES



ROTATING LED FIXTURE

The **DELTA DWLS Series** is a rotating wall mount fixture with an ultra slim profile and builtin dimmable driver eliminating the need for an external/remote transformer. This LED light fixture has the ability to rotate up to 120°, making it easy to fine tune and adjust the desired beam spread and angle. It is a unique LED fixture that is both sleek and modern with an intuitive design for ease of installation. It comes available in 3 color finishes and different color temperature options.

Quote/ Ref #	

Location _

SPECIFICATIONS

TYPE Wall Mount **AVAILABLE LENGTHS** 24 in./36 in./48 in.

Black/ White/ Brushed Aluminum **FINISH**

POWER CONSUMPTION 3.5W/5.5W INPUT VOLTAGE 120V - 277V **LUMEN OUTPUT** 400 Lm/Ft.

CRI

COLOR TEMPERATURE 24K/27K/30K/35K/40K/50K

DIMMING ELV and 0-10V DRIVER Integrated Class 2

FIXTURE ROTATION 120°

MATERIAL Anodized Aluminum **PROTECTION** Overload & Short Circuit Protection

50,000 Hrs.

LUMEN MAINTENENCE

CERTIFICATIONS ETL Listed, RoHS Compliant

FEATURES

- · ELV and 0-10V dimming options
- · Rotates up to 120°
- · Ultra Slim
- · Exceptional Light Distribution
- · Extremely Efficient LED Lighting
- · Easy to setup and install
- · Suitable for dry and damp locations













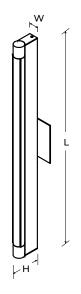
MODEL	LENGTH	LIGHT OUTPUT	ССТ	FINISH	DRIVER
24 3 36	24 24 in.	L2 3.5W	24K 2400K	BA Brushed Aluminum	ELV ELV Dimming
	36 36 in.	L3 5.5W	27K 2700K	BK Black	DIM10 0-10 Dimming
	48 48 in.		30K 3000K	WH White	REM Remote Drive
	 		35K 3500K	Willee	
	 		40K 4000K		1
	, 		50K 5000K		

DELTA DWLS SERIES



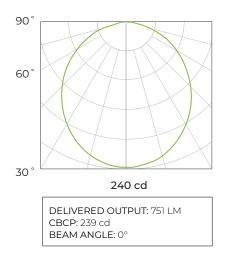
ROTATING LED FIXTURE

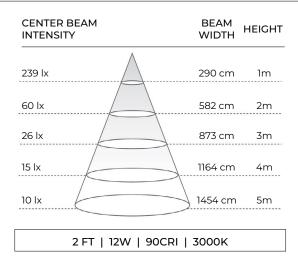
DIMENSIONS



MODEL	LENGTH	WIDTH	HEIGHT
DWLS-24	24.97"	1.12"	2.57"
DWLS-36	36.76"	1.12"	2.57"
DWLS-48	48.67"	1.12"	2.57"

PHOTOMETRICS





ACCESSORIES

OPTIONAL WALL PLATE

DWLS-MP-BABRUSHED ALUMINUM WALL PLATE

DWLS-MP-BK BLACK WALL PLATE

DWLS-MP-WH WHITE WALL PLATE

